Customized Company Store ORDER INSTRUCTIONS

Company Store URL: http://ces.landsend.com/safepilots

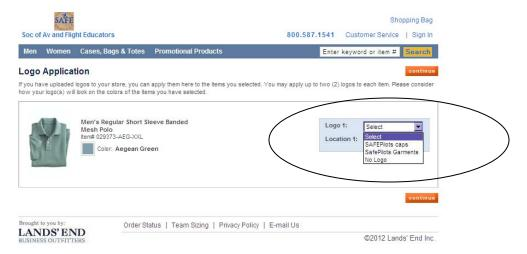
1. Select a category to start shopping or use the search tool.



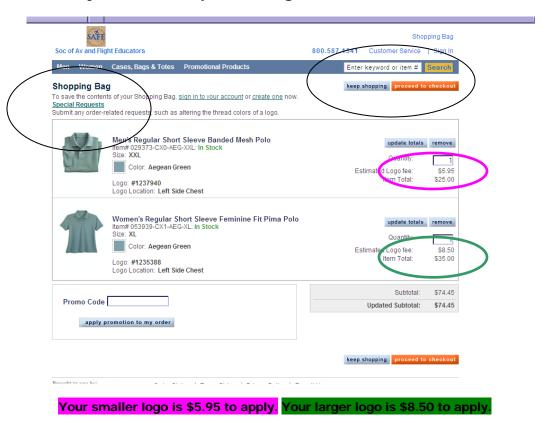
2. Click on the item until you see one of the ordering grids below. Choose color, size and quantity. Click Continue



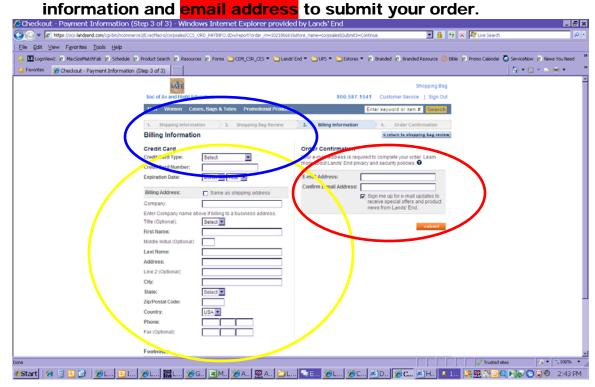
3. Logo application page - Use the drop down arrow to select the correct logo. Location defaults to left side chest. Click Continue to the shopping bag.



4. Shopping bag - You may either continue shopping and repeat above steps or proceed to check out. You may also use the "special request" link here to add a monogram to your order or provide logo color instructions.



5. Check out - After filling in the shipping address you will be taking to the billing page. A billing address (where to send your receipt) MUST be entered. Fill in credit card



If you have questions or changes on your order, please call 800-338-2000 and reference the online order number given when your order is submitted.

An order confirmation will be e-mailed when we start the embroidery process (1 - 2 days after you submit the order) and a shipped notice will be sent when your order ships.

Please expect delivery within 12 - 14 business days for customized product.